# Tools for Engaging Landowners Effectively Woodland Owner Profile

Recreation-focused Owners U.S. Rocky Mountains

### www.engaginglandowners.org

### Introduction

Landowners who primarily own their land for hunting, recreation, and to protect wildlife are classified as Recreationfocused Owners. Less than one-third of family forest owners with 10+ acres are focused on recreational reasons for owning their land. These owners are more likely than other landowners to have a cabin or vacation house in their woods. They are more likely than other landowners to have hiked, fished, camped, rode horses, skiled, ridden off-road vehicles, and hunted on their land.

These owners are more likely to be highly engaged with their land, doing activities such as cutting trees for personal use, improving wildlife habitat, constructing and maintaining trails, and collecting non-timber forest products. Outreach messages to recreation-focused owners should be directed toward improving woodlands for recreational activities and managing for wildlife.

# **Basic Statistics**

#### Number and Acreage

- Estimated number of ownerships in this group: 59,000.
- This group constitutes **22%** of total family woodland owners in this geography with 10+ acres.
- Total acreage covered by these ownerships: **5,692,000 acres**.
- This is 28% of the total acres held in wooded acreage of 10+ acres.

#### Land Tenure

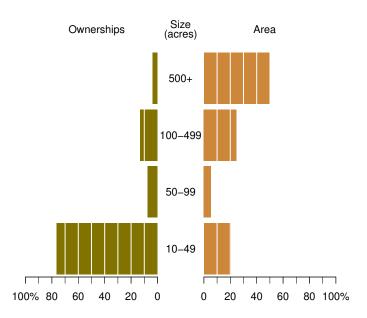
- · Average land tenure is 19 years.
- 21% have owned this land for less than 10 years.

#### Percent of landowners that say their woods are

- Part of their home: 40%
- Part of cabin or vacation home: 25%
- Part of their farm or ranch: 44%

#### Size of Holdings

The bars on the left show the proportion of woodland owners in this group who own land parcels of specified sizes. The bars on the right show how the wooded acreage held by this group of landowners is distributed among the specified parcel sizes.

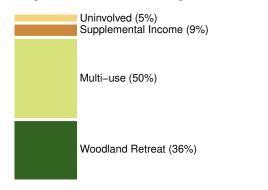


#### 2018

# Landowner Attitudes

#### **TELE Segmentation**

Shows how the landowners in this group are distributed among the TELE attitudinal segments.



#### Reasons for Owning Woods

Wildlife

Hunting

Beauty

Nature

Water

Privacy

Legacy

Family

Firewood

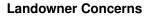
NTFPs\*

Timber

Investment

Recreation

The percentage of landowners in this group who cited each of these reasons for owning land as important or very important to them.



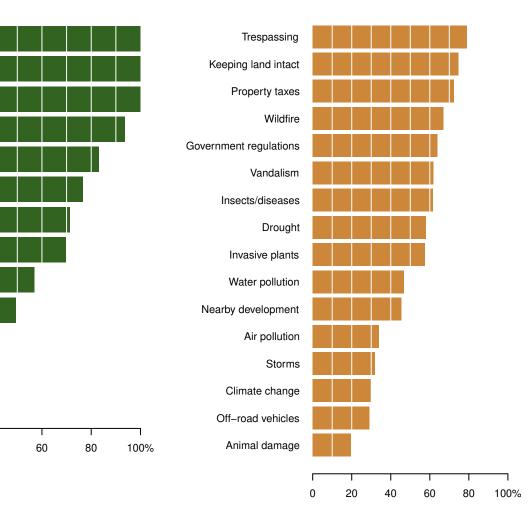
land.

The percentage of landowners in this group who said they are concerned or greatly concerned about each of these factors.

88% of the landowners are classified as Prime

Prospects. This means they have good stewardship

attitudes but are not highly engaged in managing their



\* Non-timber forest products

20

40

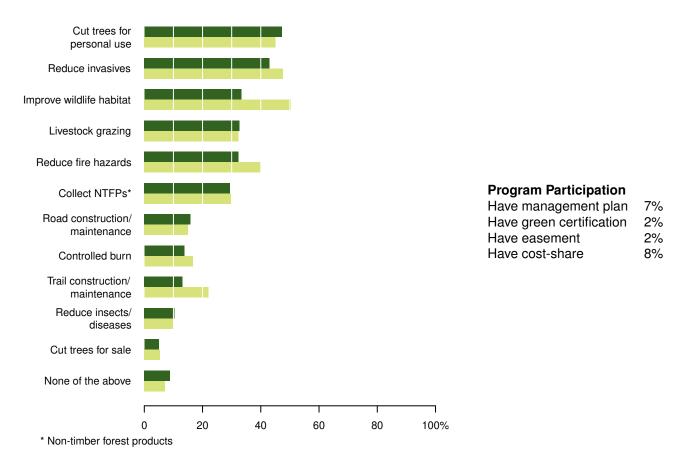
0

# Activities on the Land

TELE classifies **32%** of the landowners in this group as active managers. This means that they have done at least four of the following activities on their land.

#### **Past and Future Activities**

The dark green bars show the proportion of woodland owners in this group that have done each of these activities in the past five years. The light green bars show the proportion who say they are likely or extremely likely to do that activity in the next five years.



### Advice

**20%** of the landowners in this group have received advice or information about care, management or protection of their woodland in the past five years.

#### **Sources of Advice**

The proportion of landowners that said they have received advice from each of these sources in the past five years.

State or local government employee	12%
Extension agent/forester	8%
Federal government employee	3%
Private consultant	4%
Another landowner	3%
Family member or friend	5%
Other	2%

#### **Preferred Modes**

The proportion of landowners who said that they would prefer to receive advice or information in the following ways.

Talk to someone	12%
Have someone visit my land	8%
Written materials/ publications	5%
Internet	2%
Email	1%
Conference/Workshop	2%
Other	5%

# **Knowledge and Values**

91% of these landowners say they know their woodland very well.
45% of these landowners want to know more about their woodland.
74% of these landowners have a strong emotional attachment to their woodland.
65% of these landowners feel their woodland provides benefits to their community.

# **Future Plans**

89% of these landowners want their wooded land to stay wooded.16% say they plan to sell or transfer their land in the next 5 years.18% say they would sell their land if offered the right price.

### Demographics

Average age: **62 years 55%** have a college education or higher **14%** rely on their woods for at least 5% of their income Non-minority: **98%** Minority: **2%** Male: **82%** Female: **18%** 



These landowner profiles have been developed by the Tools for Engaging Landowners Effectively program (TELE), formerly known as the Sustaining Family Forests Initiative (SFFI). TELE is a collaboration between the USDA Forest Service and the Center for Nonprofit Strategies. TELE aims to gain and disseminate comprehensive knowledge about family forest owners throughout the United States. For more information about TELE, visit www.engaginglandowners.org. The profiles use data from the National Woodland Owner Survey (NWOS) conducted by the USDA Forest Service. The data in this specific summary are based on a sample of 527 families and individuals that own 10 or more acres of woodland in U.S. Rocky Mountains collected between 2017 and 2018. For more information about the NWOS, visit www.fia.fs.fed.us/nwos.