Tools for Engaging Landowners Effectively Woodland Owner Profile

www.engaginglandowners.org

2018

Introduction

More than one-third of America's woodland owners also own farm or ranch land in the same state. Some of these farmers and ranchers enjoy and appreciate their woods; to others, woodland is just unproductive land because it can't be tilled. Family tradition is often very important for this group, as is keeping land in the family. Farmers/ranchers generally see their woods as part of an integrated land holding, or as another dimension of their investment in their land. Many use their woodlands for livestock grazing. They are most likely to take actions that benefit both the farm/ranch and woodland, such as reducing invasive plants.

Farmers are used to participating in government programs and likely to know their county extension agents. This audience is relatively easy to reach via formal and informal channels and networks. However, farmers/ranchers may not see the value in managing their woods, or they may not have the time or attention span to tend to them. Therefore, it is important to show them how recommended practices will benefit their entire landholding.

Basic Statistics

Number and Acreage

- Estimated number of ownerships in this group: 52,000.
- This group constitutes 45% of total family woodland owners in this geography with 10+ acres.
- Total acreage covered by these ownerships:
 2,219,000 acres.
- This is 48% of the total acres held in wooded acreage of 10+ acres.

Land Tenure

- · Average land tenure is 27 years.
- 11% have owned this land for less than 10 years.

Percent of landowners that say their woods are

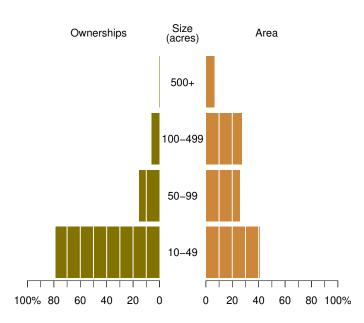
· Part of their home: 82%

· Part of cabin or vacation home: 9%

• Part of their farm or ranch: 100%

Size of Holdings

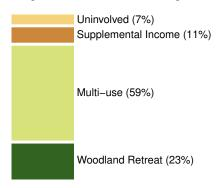
The bars on the left show the proportion of woodland owners in this group who own land parcels of specified sizes. The bars on the right show how the wooded acreage held by this group of landowners is distributed among the specified parcel sizes.



Landowner Attitudes

TELE Segmentation

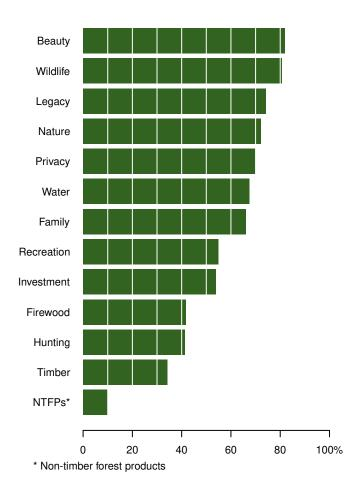
Shows how the landowners in this group are distributed among the TELE attitudinal segments.



94% of the landowners are classified as Prime Prospects. This means they have good stewardship attitudes but are not highly engaged in managing their land.

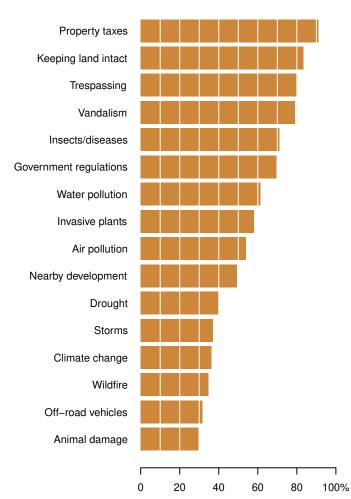
Reasons for Owning Woods

The percentage of landowners in this group who cited each of these reasons for owning land as important or very important to them.



Landowner Concerns

The percentage of landowners in this group who said they are concerned or greatly concerned about each of these factors.

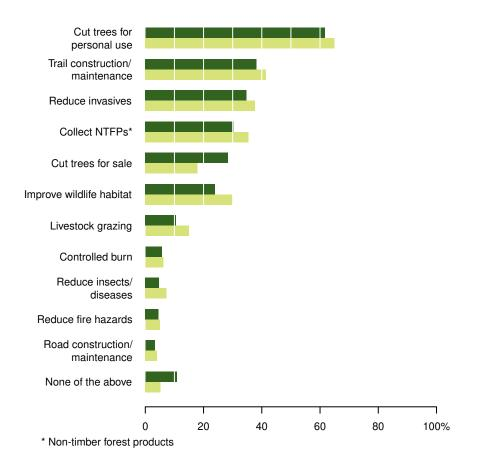


Activities on the Land

TELE classifies **21%** of the landowners in this group as active managers. This means that they have done at least four of the following activities on their land.

Past and Future Activities

The dark green bars show the proportion of woodland owners in this group that have done each of these activities in the past five years. The light green bars show the proportion who say they are likely or extremely likely to do that activity in the next five years.



Program Participation

Have management plan	7%
Have green certification	1%
Have easement	5%
Have cost-share	4%

Advice

19% of the landowners in this group have received advice or information about care, management or protection of their woodland in the past five years.

Sources of Advice

The proportion of landowners that said they have received advice from each of these sources in the past five years.

State or local government employee	8%
Extension agent/forester	10%
Federal government employee	3%
Private consultant	7%
Another landowner	1%
Family member or friend	2%
Other	0%

Preferred Modes

The proportion of landowners who said that they would prefer to receive advice or information in the following ways.

Talk to someone	9%
Have someone visit my land	13%
Written materials/ publications	5%
Internet	1%
Email	1%
Conference/Workshop	4%
Other	1%

Knowledge and Values

83% of these landowners say they know their woodland very well.

58% of these landowners want to know more about their woodland.

81% of these landowners have a strong emotional attachment to their woodland.

66% of these landowners feel their woodland provides benefits to their community.

Future Plans

94% of these landowners want their wooded land to stay wooded.

16% say they plan to sell or transfer their land in the next 5 years.

18% say they would sell their land if offered the right price.

Demographics

Average age: 65 years Non-minority: 98% Minority: 2%

46% have a college education or higher Male: 69% Female: 31%

7% rely on their woods for at least 5% of their income



These landowner profiles have been developed by the Tools for Engaging Landowners Effectively program (TELE), formerly known as the Sustaining Family Forests Initiative (SFFI). TELE is a collaboration between the USDA Forest Service and the Center for Nonprofit Strategies. TELE aims to gain and disseminate comprehensive knowledge about family forest owners throughout the United States. For more information about TELE, visit www.engaginglandowners.org. The profiles use data from the National Woodland Owner Survey (NWOS) conducted by the USDA Forest Service. The data in this specific summary are based on a sample of 106 families and individuals that own 10 or more acres of woodland in Ohio collected between 2017 and 2018. For more information about the NWOS, visit www.fia.fs.fed.us/nwos.